

ARIUS YDP-162 YDP-142

MIDI Reference

MIDI Functions	2
MIDI Transmit/Receive Channel Selection	
Local Control ON/OFF	
Program Change ON/OFF	
Control Change ON/OFF	
MIDI Data Format	4
MIDI Implementation Chart	

MIDI Functions

When this instrument and a computer are connected with a USB cable, MIDI communication can be performed. The explanations here cover the settings necessary for performing MIDI communication between both devices. NOTE I

For instructions on how to connect this instrument to the computer, refer to the "Computer-related Operations" downloadable from the Yamaha Manual Library.

MIDI Transmit/Receive Channel Selection

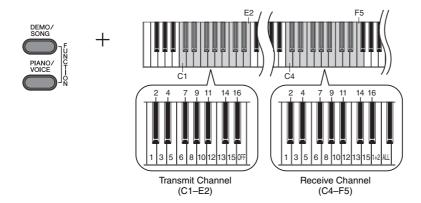
In order to perform MIDI communication between this instrument and a computer, it is necessary to match the corresponding MIDI transmit and receive channels. By setting the MIDI transmit channels on this instrument, the setting of the keyboard or pedal performance or the program change can be transmitted over the channel number corresponding to a specified channel on the computer. By properly setting the MIDI receive channels on this instrument, only data of the specified channel will be played back in the MIDI data received from the computer.

Setting the Transmit Channel

While holding down [DEMO/SONG] and [PIANO/VOICE], press the C1-E2 keys.

Setting the Receive Channel

While holding down [DEMO/SONG] and [PIANO/VOICE], press the C4-F5 keys.



MIDI transmission channels in Dual

Voice 1 data is transmitted on the channel set up here. Voice 2 data is transmitted on the next greater channel number relative to the specified channel

MIDI receive channel = ALL:

This allows simultaneous reception of different parts on all 16 MIDI channels. When SMF Song data is played back on a computer with the Voice of this instrument, this setting is selected. However, when a Voice not available on the instrument is specified, the playback sound may not be suitable.

MIDI receive channel = 1+2:

This allows simultaneous reception on channels 1 and 2 only. When SMF Song data is played back on a computer, this setting is selected for playing back only data of channels 1-2 on this instrument.

NOTE I

Panel settings (Voices, etc.) of this instrument will not be affected by MIDI messages received from a computer.

NOTE I

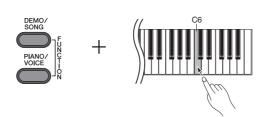
Data for the demo song and piano preset songs cannot be transmitted via MIDI.

Local Control ON/OFF

"Local Control" refers to the fact that, normally, the keyboard of the instrument controls its internal tone generator, allowing the internal voices to be played directly from the keyboard. This situation is "Local Control On," since the internal tone generator is controlled locally by its own keyboard. Local Control can be turned off as desired, so that the keyboard of the instrument does not play the internal voices.

While holding down [DEMO/SONG] and [PIANO/VOICE], press the C6 key. Pressing the C6 key repeatedly toggles between Local Control On and Off.

Default setting ON



Program Change ON/OFF

The information related to Voice changes is called "program change" in MIDI. Sending and receiving program change messages can be enabled or disabled as desired on this instrument. For example, if the relevant transmit and receive parameters are set to ON, Voice change information in this instrument can be transmitted to or received from a computer. (However, the Voice as played from the keyboard is maintained and does not change.)

While holding down [DEMO/SONG] and [PIANO/VOICE], press the C#6 key. Pressing the C#6 key repeatedly toggles between Local Control On and Off.

NOTE I

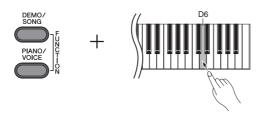
For information on program change numbers for each of the Voices of the instrument, refer to page 4.

Default setting

Control Change ON/OFF

Information related to non-note expressive changes, such as the use of a sustain pedal, is called "control change" in MIDI. Sending and receiving control change messages can be enabled or disabled as desired on this instrument. For example, if the relevant transmit and receive parameters are set to ON, pedal performance information on this instrument can be transmitted to or received from a computer. (However, the performance of pedals and other controls as played from the instrument is maintained and does not change.)

While holding down [DEMO/SONG] and [PIANO/VOICE], press the D6 key. Pressing the D6 key repeatedly toggles between Local Control On and Off.



For information on control changes that can be used with the instrument, refer to page 4.

Default setting

MIDI Data Format

MIDI Channel Message

- ○: Can be transmitted and recognized.
 △: Cannot be transmitted by the panel operations, but can be transmitted by song playback data.
 ×: Cannot be transmitted or received.

	Status byte		1st Data byte		2nd Data byte		Trapomitted	D		
MIDI Events	Status		Data	(HEX)	Parameter	Data	(HEX)	Parameter	Transmitted	Recognized
Key Off	8nH	(n: channel no.)	kk		Key no. (0 - 127)	vv		Velocity (0 - 127)	0	0
Key On	9nH		kk		Key no. (0 - 127)	w		Key On: vv = 1 - 127 Key Off: vv = 0	0	0
Control Change	BnH		0	(00H)	Bank Select MSB	0 - 127	(7FH)		0	0
			32	(20H)	Bank Select LSB	0 - 127	(7FH)		0	0
			1	(01H)	Modulation	0 - 127	(7FH)		Δ	0
			6	(06H)	Data Entry MSB	0 - 127	(7FH)		0	0
			38	(26H)	Data Entry LSB	0 - 127	(7FH)			
			7	(07H)	Main Volume	0 - 127	(7FH)		0	0
			10	(0AH)	Panpot	0 - 127	(7FH)		Δ	0
			11	(0BH)	Expression	0 - 127	(7FH)		Δ	0
			16	(10H)	General Purpose Controller 1	0 - 127	(7FH)		Δ	0
			64	(40H)	Damper (Sustain)	0 - 127	(7FH)		0	0
			66	(42H)	Sostenuto	0 - 127	(7FH)		0	0
			67	(43H)	Soft Pedal	0 - 127	(7FH)		0	0
			71	(47H)	Harmonic Content	0 - 127	(7FH)		Δ	0
			72	(48H)	Release Time	0 - 127	(7FH)		Δ	0
			73	(49H)	Attack Time	0 - 127	(7FH)		Δ	0
			74	(4AH)	Brightness	0 - 127	(7FH)		Δ	0
			84	(54H)	Portamento Control	0 - 127	(7FH)		Δ	0
			91	(5BH)	Effect1 Depth (Reverb Send Level)	0 - 127	(7FH)		0	0
			93	(5DH)	Effect3 Depth (Chorus Send Level)	0 - 127	(7FH)		0	0
			96	(60H)	Increment	0 - 127	(7FH)		Δ	0
			97	(61H)	Decrement	0 - 127	(7FH)			
			100	(64H)	RPN LSB	0 - 127	(7FH)		0	0
			101	(65H)	RPN MSB	0 - 127	(7FH)			
Mode Message	BnH		120	(78H)	All Sound Off	0			Δ	0
			121	(79H)	Reset All Controller	0			Δ	0
			122	(7AH)	Local Control	0: OFF 7F: ON			×	0
			123	(7BH)	All Note Off	0			Δ	0
			124	(7CH)	OMNI OFF	0			×	0
			125	(7DH)	OMNI ON	0			×	0
			126	(7EH)	MONO	0 - 16	(10H)		×	0
			127	(7FH)	POLY	0			×	0
Program Change	CnH		pp		0 - 127			_	0	0
Channel After Touch	DnH		vv			_			×	×
Polyphonic After Touch	AnH		kk			vv			Δ	×
Pitch Bend Change	EnH		CC		LSB	dd		MSB	Δ	0
Realtime Message	F8H	MIDI Clock	-			-			0	×
	FAH	Start	-			=			0	0
	FBH	Continue	-			-			×	×
	FCH	Stop	-			-			0	0
	FEH	Active Sens	-			-			0	0
	FFH	System Reset	-			-			×	×

Preset Voice List

Voice Name	MSB (0-127)	LSB (0-127)	Program Change # (1-128)
GrandPiano 1	108	0	1
GrandPiano 2	108	3	1
GrandPiano 3	108	2	2
E.Piano 1	108	0	6
E.Piano 2	108	0	5
Harpsichord	108	0	7
Vibraphone	108	0	12
Pipe Organ	108	1	20
Jazz Organ	108	0	17
Strings	108	0	49

Parameters controlled by RPN (Registered Parameter Numbers)

RI	PN	Data Entry		Parameter Data Ranue Transmitted		T	Berneland
MSB	LSB	MSB	LSB	Parameter	Data Range	Iransmitted	Recognized
00H	01H	mmH	IIH	Fine Tune	mm II: 00H 00H -100[cent]	0	0
					mm II: 40H 00H 0[cent]		
					mm II: 7FH 7FH 100[cent]		
00H	02H	mmH	_	Coarse Tune	mm: 28H-40H-58H (-240+24[semitones])	Δ	0
7FH	7FH	ı	=	Null	-	Δ	0

MIDI Parameter Change Table

MIDI PARAMETER CHANGE TABLE (XG SYSTEM)

	Address (H)		Size (H)	Size (H) Data (H) Parameter Transmitted Recognized		Description	Default value (H)		
00	00	00	4	0000 - 07FF	MASTER TUNE	Δ	0	-102.4 - +102.3[cent]	00 04 00 00
		01						1st bit3 - 0 → bit15 - 12	
		02						2nd bit3 - 0 → bit11 - 8	
		03						3rd bit3 - 0 → bit7 - 4	
								4th bit3 - 0 → bit3 - 0	
		04	1	00 - 7F	MASTER VOLUME	×	0	0 - 127	7F
		05	1	00 - 7F	(MASTER ATTENUATOR)	×	×		
		06	1	28 - 58	TRANSPOSE	×	×	-12 - +12[semitones] (MIDI value = 34H - 4CH)	40
		7D		n	DRUM SETUP RESET	×	×	n = Drum setup number	
		7E		00	XG SYSTEM ON	Δ	0	00 = XG sytem ON	
		7F		00	ALL PARAMETER RESET	×	0	00 = ON	

TOTAL SIZE

MIDI PARAMETER CHANGE TABLE (EFFECT 1)

	Address (H)		Size (H)	Data (H)	Parameter	Transmitted	Recognized	Description	Default
02	01	00	2	00 - 7F 00 - 7F	REVERB TYPE MSB REVERB TYPE LSB	0	0	Refer to Effect MIDI Map (page 7) 00: basic type	01 (= HALL1) 00
02	01	20	2	00 - 7F 00 - 7F	CHORUS TYPE MSB CHORUS TYPE LSB	0	0		41 (= CHORUS1) 00
		22	1	00 - 7F	CHORUS PARAMETER 1	0	0		
		24	1	00 - 7F	CHORUS PARAMETER 3	0	0		

MIDI PARAMETER CHANGE TABLE (EFFECT 2)

	Address (H)		Size (H)	Data (H)	Parameter	Transmitted	Recognized	Description	Default
03	n	00	2	00-7F 00-7F	INSERTION EFFECT TYPE MSB INSERTION EFFECT TYPE LSB	0	0		05(=DELAY L,C,R)(*9) 00
		0B	1	00-7F	INSERTION EFFECT PARAMETER 10	0	0		
		0C	1	00-7F	INSERTION EFFECT PART NUMBER	0	0		
		10	1	00-7F	AC1 INSERTION CONTROL DEPTH	0	0		

MIDI PARAMETER CHANGE TABLE (MULTI PART)

	Address (H)		Size (H)	Data (H)	Parameter	Transmitted	Recognized	Description	Default value (H)
8	nn	07	1	00 - 05	PART MODE	0	0		
00	00	0C	1	00 - 7F	VELOCITY SENSE DEPTH	0	0	0 - 127	
		0D	1	00 - 7F	VELOCITY SENSE OFFSET	0	0	0 - 127	
		41	1	00 - 7F	SCALE TUNING C	Δ	0		
		42	1	00 - 7F	SCALE TUNING C#	Δ	0		
		43	1	00 - 7F	SCALE TUNING D	Δ	0		
		44	1	00 - 7F	SCALE TUNING D#	Δ	0		
		45	1	00 - 7F	SCALE TUNING E	Δ	0		
		46	1	00 - 7F	SCALE TUNING F	Δ	0		
		47	1	00 - 7F	SCALE TUNING F#	Δ	0		
		48	1	00 - 7F	SCALE TUNING G	Δ	0		
		49	1	00 - 7F	SCALE TUNING G#	Δ	0		
		4A	1	00 - 7F	SCALE TUNING A	Δ	0		
		4B	1	00 - 7F	SCALE TUNING A#	Δ	0		
		4C	1	00 - 7F	SCALE TUNING B	Δ	0		
		59	1	00 - 5F	AC1 CONTROLLER NUMBER	0	0	095	

System Exclusive Messages

MIDI	EVENT	Data Format	Transmitted	Recognized
Universal System Exclusive	MIDI Master Volume	FOH 7FH 7FH 04H 01H 11 mm F7H	×	0
		II mm $ \mbox{Volume (mm = MSB, II = LSB)} $ or		
		FOH 7FH XN 04H 01H 11 mm F7H		
		XN When N is received N = 0 - F, whichever is received. X = Ignored II mm Volume (mm = MSB , II = LSB)		
	GM System On	FOH 7EH 7FH 09H 01H F7H	×	0
		or		
		FOH 7EH XN 09H 01H F7H		
		0xxxnnnn XN When N is received N = 0 - F, whichever is received. $X = Ignored$.		
XG	XG Parameter Change	FOH 43H 1nH 4CH hh mm 11 dd F7H	0	0
		hh mm II Address dd Data		
	XG Bulk Dump	FOH 43H OnH 4CH aa bb hh mm 11 dd dd cc F7H	×	0
		On Device Number n = 0 (send), 0 - f (receive) aa bb Byte Count (aa << 7) + bb hh mm II Address dd Data cc Check SUM		
Others	Master Tune	FOH 43H 1n 27H 30H 00H 00H mm 11 cc F7H	×	0
		1n		

LITECT IVIIDI	iviap (i ieve	10)
	MSB	LSB
ROOM	02H	10H
HALL1	01H	10H
HALL2	01H	11H
STAGE	03H	10H
OFF	00H	00H

Basic

Mode

Note

Velocity

Pitch Bend

After

Touch

Control

Change

Channel

Function

Number : True voice

Default

Changed

Default

Messages

Altered

Note ON

Key's

Ch's

Note OFF

0,32

1

10

11

6,38

64,66,67

1 - 16

0 - 127

0 - 127

0

3 X

X

0

X

0

0

Ο

0

0

0

Ο

Transmitted

O 9nH, v=1-127

O 8nH, v=1-127

1 - 16

0 - 127

0

3

X

X

X

0

0

0

0

× *

× *

× *

× *

Date: 19-DEC-2012 Version: 1.0 Recognized Remarks O 9nH, v=1-127 O 9nH, v=0 or 8nHO -2 - 2 semitones Bank Select Modulation Main Volume Panpot Expression Data Entry Pedal Portamento Control

71-74 84 91,93 96-97 100-101	× * × * 0 × *	0 0 0 0 0	Portamento Control Effect Depth RPN Inc,Dec RPN LSB,MSB
Prog Change : True #	O 0 - 127 ******	O 0 - 127 0,1,4,5,6,11,16,19,48	
System Exclusive	0	0	
Common : Song Pos. : Song Sel. : Tune	× × ×	× × ×	
System : Clock Real Time : Commands	0	×	
: All Sound Off Aux : Reset All Cntrls : Local ON/OFF Mes- : All Notes OFF sages: Active Sense : Reset	X X X O X	O (120,126,127) O (121) O (122) O (123-125) O X	
Notes:	* These Control Change	e messages cannot be tra	nsmitted by panel

Mode 1 : OMNI ON , POLY Mode 3 : OMNI OFF, POLY

Mode 2 : OMNI ON , MONO Mode 4 : OMNI OFF, MONO

* These Control Change messages cannot be transmitted by panel operations, but can be transmitted by song playback data.

> O : Yes X : No